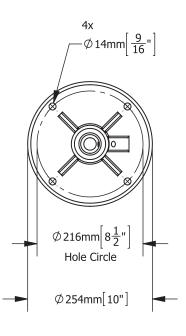
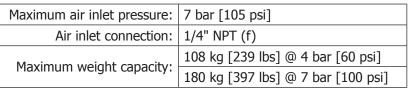


MODEL 41-9000 DRUM ELEVATOR

Mounting Pattern

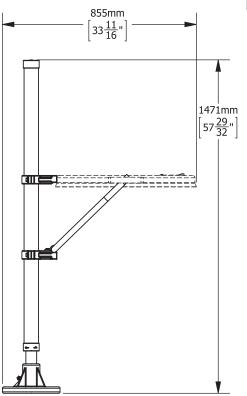
SPECIFICATIONS

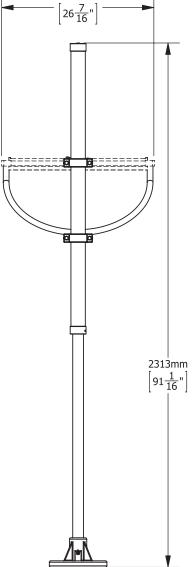




Drum lid shown for reference only.







In this part sheet, the words **WARNING**, **CAUTION** and **NOTE** are used to emphasize important safety information as follows:

A WARNING

Hazards or unsafe practices which could result in severe personal injury, death or substantial property damage.

A CAUTION

Hazards or unsafe practices which could result in minor personal injury, product or property damage.

NOTE

Important installation, operation or maintenance information.

A WARNING

Read the following warnings before using this equipment.



READ THE MANUAL

Before operating finishing equipment, read and understand all safety, operation and maintenance information provided in the operation manual.



OPERATOR TRAINING

All personnel must be trained before operating finishing equipment.



EQUIPMENT MISUSE HAZARD

Equipment misuse can cause the equipment to rupture, malfunction, or start unexpectedly and result in serious injury.



LOCK OUT / TAG-OUT

Failure to de-energize, disconnect, lock out and tag-out all power sources before performing equipment maintenance could cause serious injury or death.



AUTOMATIC EQUIPMENT

Automatic equipment may start suddenly without warning.



PRESSURE RELIEF PROCEDURE

Always follow the pressure relief procedure in the equipment instruction manual.



KEEP EQUIPMENT GUARDS IN PLACE

Do not operate the equipment if the safety devices have been removed.



KNOW WHERE AND HOW TO SHUT OFF THE EQUIPMENT IN CASE OF AN EMERGENCY



WEAR SAFETY GLASSES

Failure to wear safety glasses with side shields could result in serious eye injury or blindness.



INSPECT THE EQUIPMENT DAILY

Inspect the equipment for worn or broken parts on a daily basis. Do not operate the equipment if you are uncertain about its condition.



NEVER MODIFY THE EQUIPMENT

Do not modify the equipment unless the manufacturer provides written approval.



NOISE HAZARD

You may be injured by loud noise. Hearing protection may be required when using this equipment.



PROJECTILE HAZARD

You may be injured by venting liquids or gases that are released under pressure, or flying debris.



PINCH POINT HAZARD

Moving parts can crush and cut. Pinch points are basically any areas where there are moving parts.



STATIC CHARGE

Fluid may develop a static charge that must be dissipated through proper grounding of the equipment, objects to be sprayed and all other electrically conductive objects in the dispensing area. Improper grounding or sparks can cause a hazardous condition and result in fire, explosion or electric shock and other serious injury.



WEAR RESPIRATOR

Toxic fumes can cause serious injury or death if inhaled. Wear a respirator as recommended by the fluid and solvent manufacturer's Material Safety Data Sheet.



TOXIC FLUID & FUMES

Hazardous fluid or toxic fumes can cause serious injury or death if splashed in the eyes or on the skin, inhaled, injected or swallowed. LEARN and KNOW the specific hazards or the fluids you are using.



FIRE AND EXPLOSION HAZARD

Improper equipment grounding, poor ventilation, open flame or sparks can cause a hazardous condition and result in fire or explosion and serious injury.



MEDICAL ALERT

Any injury caused by high pressure liquid can be serious. If you are injured or even suspect an injury:

- Go to an emergency room immediately.
- Tell the doctor you suspect an injection injury.
- Show the doctor this medical information or the medical alert card provided with your airless spray equipment.
- Tell the doctor what kind of fluid you were spraying or dispensing.



GET IMMEDIATE MEDICAL ATTENTION

To prevent contact with the fluid, please note the following:

- Never point the gun/valve at anyone or any part of the body.
- Never put hand or fingers over the spray tip.
- Never attempt to stop or deflect fluid leaks with your hand, body, glove or rag.
- Always have the tip guard on the spray gun before spraying.
- Always ensure that the gun trigger safety operates before spraying.



PROP 65 WARNING

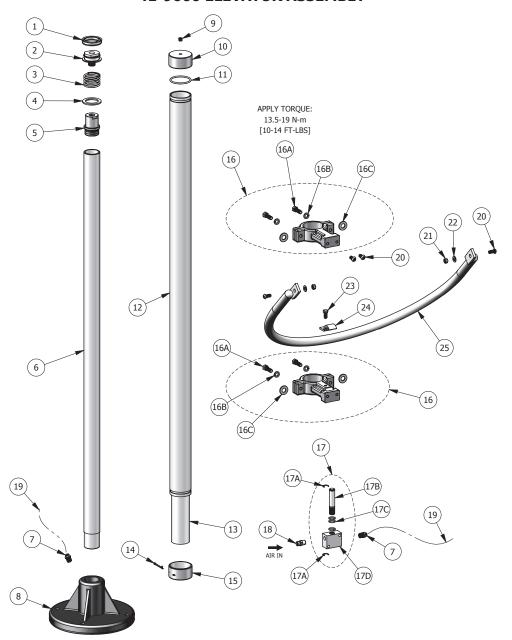
WARNING: This product contains chemicals known to the State of California to cause cancer and birth defects or other reproductive harm.

IT IS THE RESPONSIBILITY OF THE EMPLOYER TO PROVIDE THIS INFORMATION TO THE OPERATOR OF THE EQUIPMENT. FOR FURTHER SAFETY INFORMATION REGARDING THIS EQUIPMENT, SEE THE GENERAL EQUIPMENT SAFETY BOOKLET (77-5300).

Binks reserves the right to modify equipment specification without prior notice.



41-9000 ELEVATOR ASSEMBLY



ITEM NO.	PART NO.		DESCRIPTION	QTY.
1	41-1397	•	U-RING	1
2	41-1396		PISTON	1
3	41-227	•	SPRING	1
4	41-226		SPRING WASHER	1
5	41-225		COUPLING	1
6	41-220		PILLAR TUBE	1
7	41-FTP-1021	•	CONNECTOR FITTING, 1/4" OD TUBE X NPT (M)	2
8	41-219		BASE	1
9	20-2287-1		PIPE PLUG, 1/8" NPT	1
10	41-222		TOP CAP	1
11	20-6765		O-RING	1
12	41-221		OUTER TUBE	1
13	41-224		SPACER TUBE	1
14	20-4045	•	COTTER PIN, 1/8" X 1 3/4"	1
15	41-223		BOTTOM CAP	1
16	41-232		CLAMP BRACKET ASSEMBLY	2
16A	20-543-1		HEX HEAD CAP SCREW, 3/8-16 X 1 1/4"	4
16B	20-354-1		LOCK WASHER, 3/8"	4
16C	20-265-1		FLAT WASHER, 1/2"	4

ITEM NO.	PART NO.		DESCRIPTION	QTY.
17	41-301		THREE WAY VALVE ASSEMBLY	1
17A	20-1981	•	RETAINING RING	2
17B	41-300		STEM	1
17C	20-4678	•	O-RING, 2-114 VITON	3
17D	41-299		BODY	1
18	57-13-1		DM NIPPLE 1/4 NPT X 1/4 NPS-BSPP	1
19	101-1872	•	AIR TUBING	1
20	20-2291	•	BUTTON HEAD CAP SCREW, 5/8-16 X 3/4"	4
21	20-1677-1		HEX NUT, 5/16-18	2
22	20-264-1		FLAT WASHER, 5/16"	2
23	20-1613-1		CAP SCREW, 5/16-18 X 3/4"	1
24	41-234		CLAMP	1
25	41-233		BRACE	1
26	20-1576		HEX WRENCH, 3/16" (NOT SHOWN)	1

Parts are included within the following packing kits: • Included within Repair Kit: 6-1301

WARRANTY POLICY

Binks products are covered by Finishing Brands one year materials and workmanship limited warranty. The use of any parts or accessories, from a source other than Finishing Brands, will void all warranties. For specific warranty information please contact the closest Finishing Brands location listed below.

Finishing Brands reserves the right to modify equipment specifications without prior notice. DeVilbiss®, Ransburg®, BGK®, and Binks® are registered trademarks of Carlisle Fluid Technologies, Inc., dba Finishing Brands. ©2015 Carlisle Fluid Technologies, Inc., dba Finishing Brands. All rights reserved.



Binks is part of Finishing Brands, a global leader in innovative spray finishing technologies. For technical assistance or to locate an authorized distributor, contact one of our international sales and customer support locations below.

USA/Canada

www.binks.com info@carlisleft.com Tel: 1-800-992-4657 Fax: 1-888-246-5732

United Kingdom

www.finishingbrands.eu info@carlisleft.eu Tel: +44 (0)1202 571 111 Fax: +44 (0)1202 573 488

China

www.finishingbrands.com.cn mkt@carlisleft.com.cn Tel: +8621-3373 0108 Fax: +8621-3373 0308

Mexico

www.carlisleft.com.mx ventas@carlisleft.com.mx Tel: 011 52 55 5321 2300 Fax: 011 52 55 5310 4790

France

www.finishingbrands.eu info@carlisleft.eu Tel: +33(0)475 75 27 00

Fax: +33(0)475 75 27 59

Japan

www.ransburg.co.jp overseas-sales@carlisleft.co.jp

Tel: 081 45 785 6421 Fax: 081 45 785 6517

Brazil

www.devilbiss.com.br vendas@carlisleft.com.br Tel: +55 11 5641 2776 Fax: 55 11 5641 1256

Germany

www.finishingbrands.eu info@carlisleft.eu Tel: +49 (0) 6074 403 1 Fax: +49 (0) 6074 403 281

Australia

www.finishingbrands.com.au sales@carlisleft.com.au Tel: +61 (0) 2 8525 7555 Fax: +61 (0) 2 8525 7500









